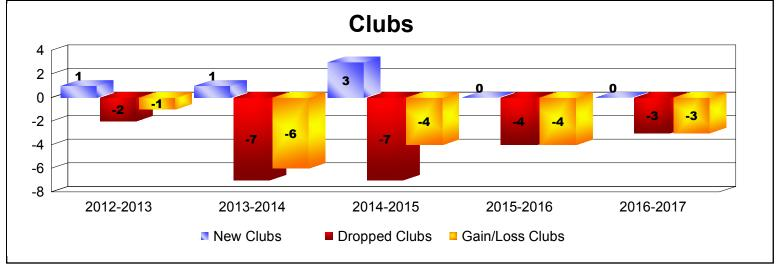
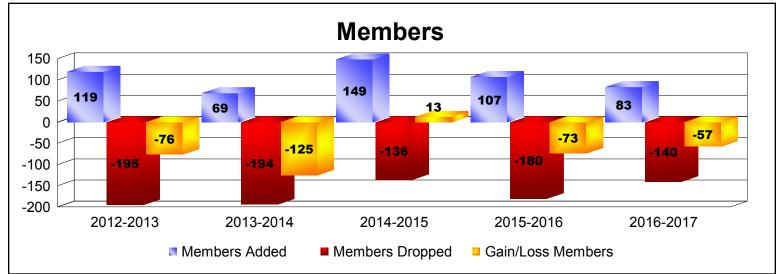
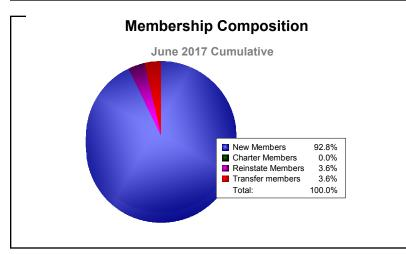
District 116 A

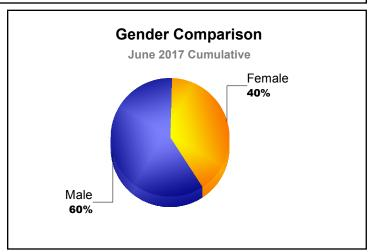
As of June 2017 Cumulative

| Year | New Clubs | Dropped Clubs | Gain/ Loss Clubs | New Members | Charter Members | Reinstate Members | Transfer Members | Total Member Added | Total Members Dropped | Gain/ Loss Members |
|-----------|--------------|------------------|------------------------|----------------|--------------------|----------------------|---------------------|--------------------------|-----------------------------|--------------------------|
| 2012-2013 | 1 | -2 | -1 | 81 | 23 | 10 | 5 | 119 | -195 | -76 |
| 2013-2014 | 1 | -7 | -6 | 65 | 1 | 2 | 1 | 69 | -194 | -125 |
| 2014-2015 | 3 | -7 | -4 | 83 | 62 | 2 | 2 | 149 | -136 | 13 |
| 2015-2016 | 0 | -4 | -4 | 92 | 2 | 2 | 11 | 107 | -180 | -73 |
| 2016-2017 | 0 | -3 | -3 | 77 | 0 | 3 | 3 | 83 | -140 | -57 |
| Average | 1 | -5 | -4 | 80 | 18 | 4 | 4 | 105 | -169 | -64 |









MBR0065 Page 1 of 1 7/21/2017 12:53:29PM